SCAMIT Code: MBC 42 Date Examined: Feb. 10, 1986

Voucher by: Douglas Diener

Literature: Zimmer, C. 1936

Diagnostic Characters:

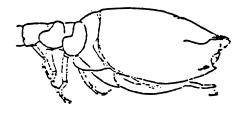
1. Carapace with fine sculpturing, lacking teeth on anterodorsal portion.

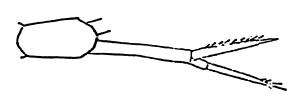
- 2. Carapace profile distinct (see figure).
- 3. Usually with distinct pigment pattern particularly on carapace, brownish spots at subrostral angle and posterior mid-dorsum of carapace.

Related Species and Character Differences:

This species could be confused with males of <u>Cyclaspis</u> sp. C SCAMIT 1986 (see voucher for <u>Cyclaspis</u> sp. C, this newsletter, to compare carapace profiles).

Distribution: Point Conception to San Diego; intertidal - 80 m.; generally less than 20 m. within kelp beds and sand, silt bottoms.





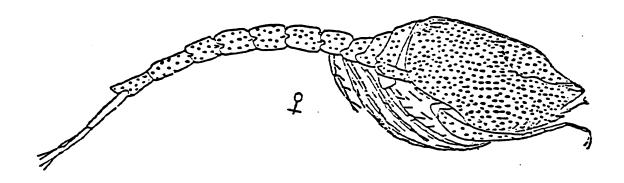


Figure 1. Adult female, x 15 (from Zimmer, 1936)

Figure 2. Telson area, adult female, x 34 (from Zimmer, 1936)

Figure 3. Adult female (from MBC, unpublished)